

Predicting Crime Incidents in Los Angeles for the Year 2017

April 8 - 11 | Denver, CO **#SASGF**

SAS[®] GLOBAL FORUM 2018

USERS PROGRAM



Predicting Crime Incidents in Los Angeles for the Year 2017 Zaid Shaikh, M.S. in Business Analytics, zaids@okstate.edu Oklahoma State University, USA

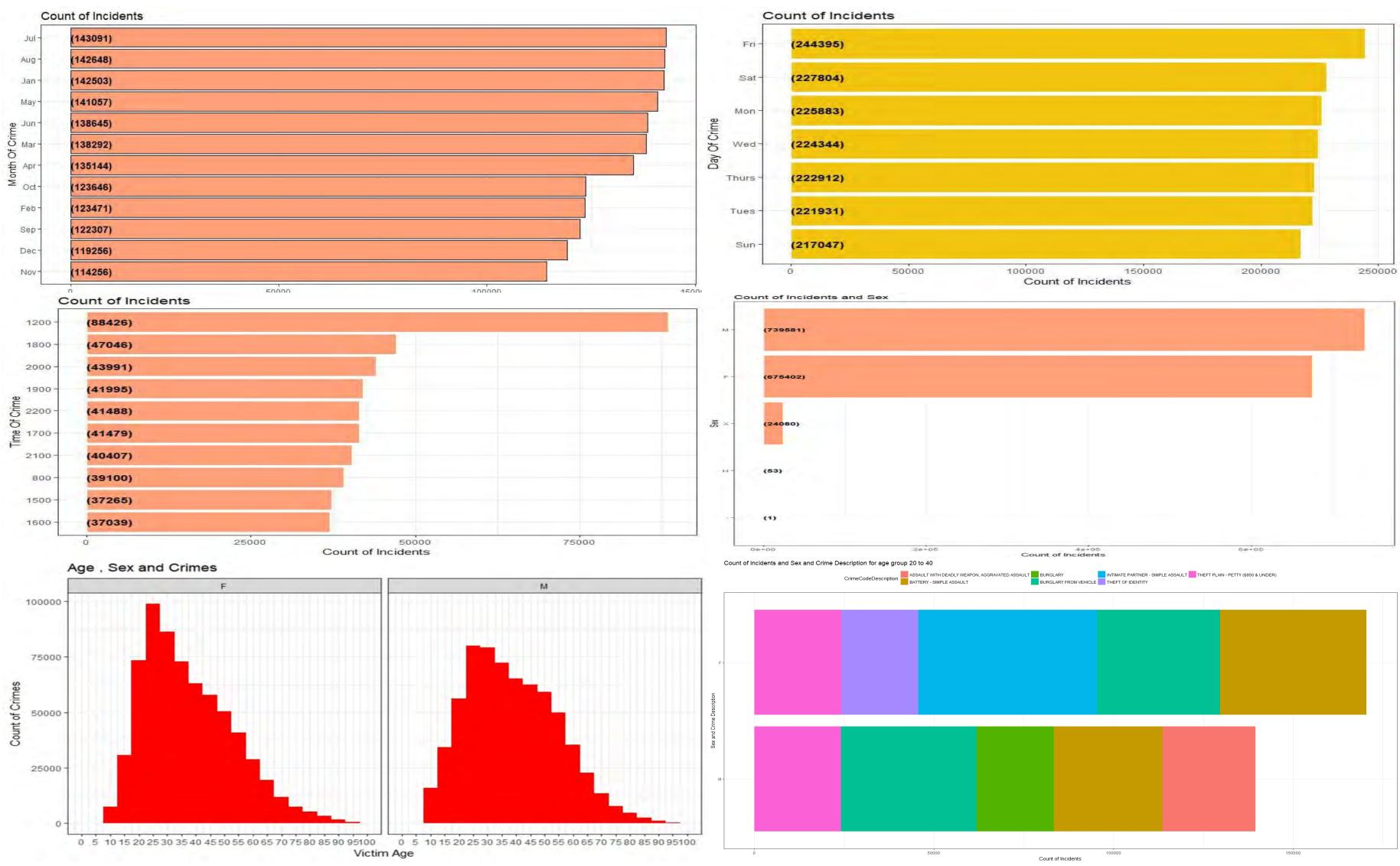
ABSTRACT

Crime poses a grave threat to the serenity of a city. This threat gets more acute with city population and size. The core objective of this paper is to predict the number of crime incidents for a city using historical crime data and provide insights to law enforcement for predictive policing. For this study, we will be utilizing the historical crime data for the city of Los Angeles, California, USA. The dataset has been publicly made available by the Los Angeles Police Department. It consists of over 1.5 million observations and 26 variables. As part of the exploratory data analysis insights such as the most crime prevalent district- district 363, most commonly used weapon - strong arm (hand fist) and the most common time of crime incident- noon were uncovered. Trend analysis revealed that crime rate has increased after 2014 and the most common crime is Battery - Simple Assault. SAS Enterprise Guide and R have been utilized for data cleaning, exploration and data modeling.



lowest crimes.

- Most crimes occur on Fridays and least on Sunday.
- Crimes occur mostly at 1200 hrs.
- More number of males are involved in crime than females
- 20-40.



SAS and all other SAS Institute Inc. product or service names are registered trademarks of SAS Institute Inc. in the USA and other countries. [®] indicates USA registration. Other brand and product names are trademarks of their respective companies.

DESCRIPTIVE ANALYTICS: DATA INSIGHTS

• Most crime incidents occur in the month of the July, August & January. November and December experience the

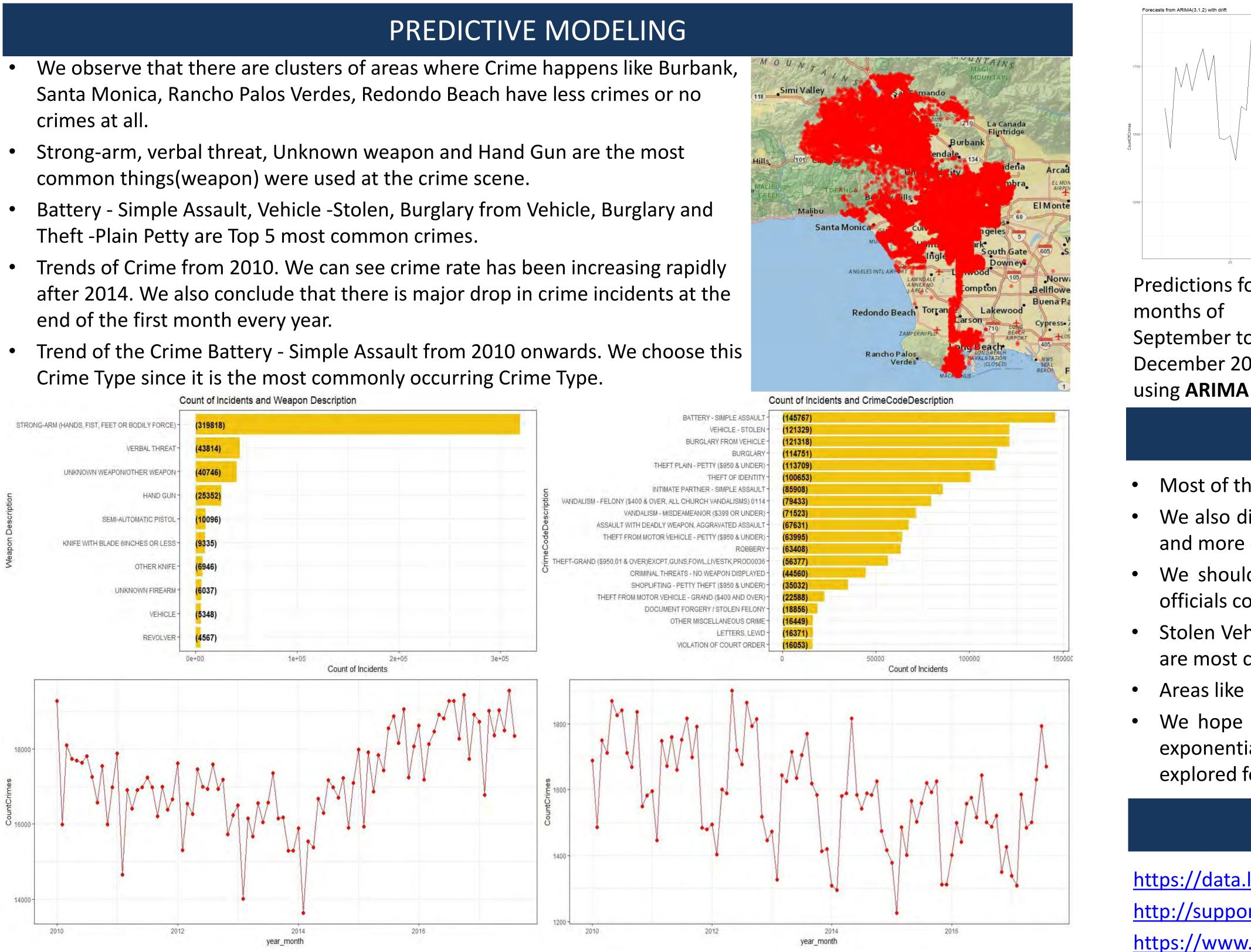
• Most victims are around the age of 20 to 40. Females are more targeted as compared to males in the age group of

• Simple Assault and Burglary from Vehicle are the Two Important Crime Types common with age group of 20 to 40.

150000				

Predicting Crime Incidents in Los Angeles for the Year 2017 Zaid Shaikh, M.S. in Business Analytics, zaids@okstate.edu Oklahoma State University, USA

- crimes at all.
- common things(weapon) were used at the crime scene.
- Theft -Plain Petty are Top 5 most common crimes.
- end of the first month every year.
- Crime Type since it is the most commonly occurring Crime Type.

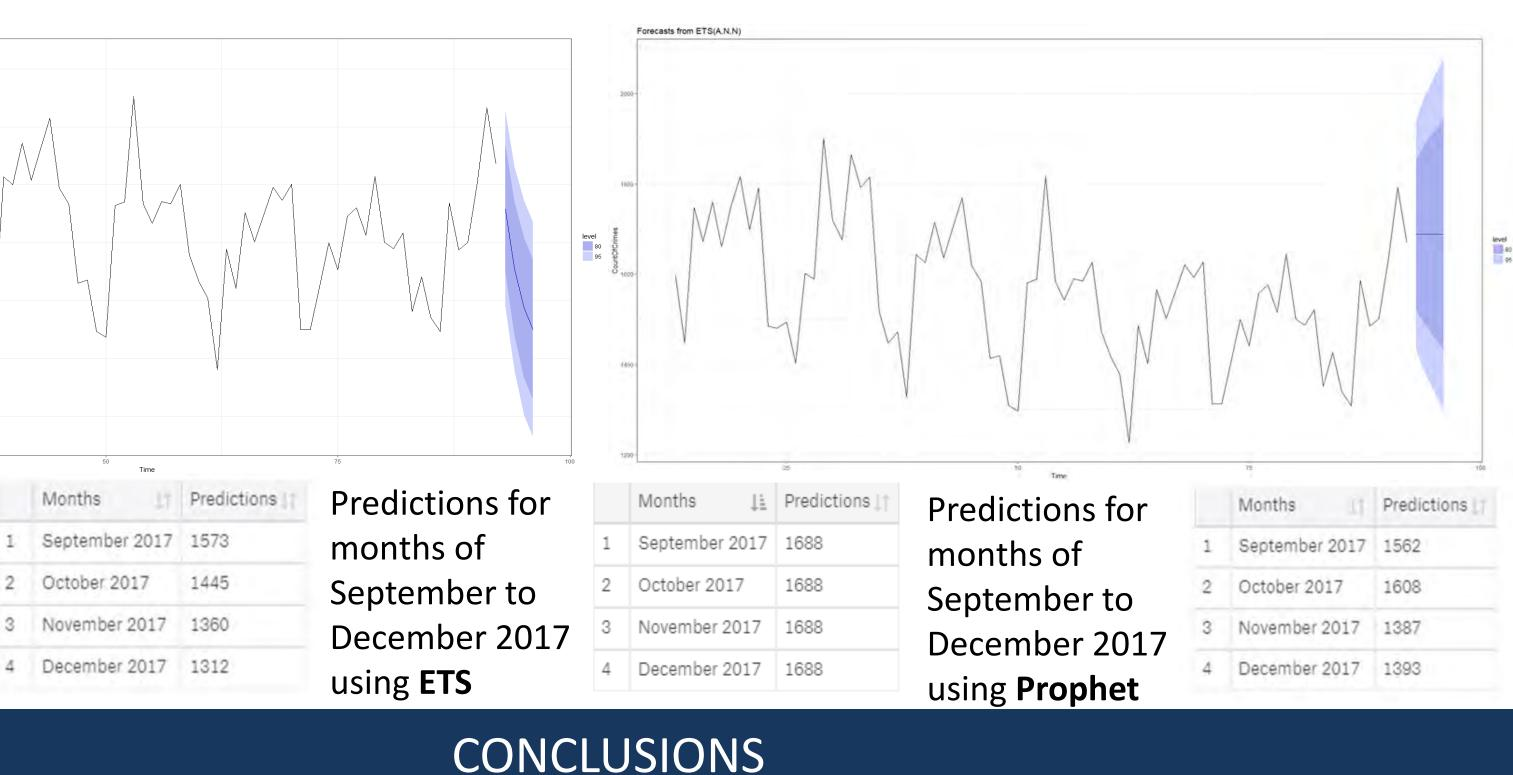


SAS and all other SAS Institute Inc. product or service names are registered trademarks of SAS Institute Inc. in the USA and other countries. [®] indicates USA registration. Other brand and product names are trademarks of their respective companies.

Predictions for months of September to December 2017

- Months
- Most of the crimes occurs during the month of July, August and January.
- We also discovered there was less crime in the morning and more in the afternoon as well as less crime on Sunday and more crime on Friday.
- We should avoid going into some districts like 363 and 645 which are most prone to crime. Law enforcement officials could possibly bring down their overall crime by cracking down in this districts.
- Stolen Vehicle and Burglary from Vehicle are most common Crime Types in the Street. Theft of Identity and Burglary are most common Crime Types in the Single Family Dwelling.
- Areas like Burbank, Santa Monica, Rancho Palos Verdes, Redondo Beach have less crimes or no crimes at all.
- We hope to explore this data set further for forecasting crime by using forecasting methodologies such simple exponential smoothing models, Holt's smoothing model, additive and multiplicative winter's model will also be explored for accuracy.

https://data.lacity.org/A-Safe-City/Crime-Data-from-2010-to-Present/y8tr-7khq http://support.sas.com/resources/papers/proceedings17/2022-2017.pdf https://www.kaggle.com/cityofLA/crime-in-los-angeles



REFERENCES



#SASGF

SAS and all other SAS Institute Inc. product or service names are registered trademarks or trademarks of SAS Institute Inc. in the USA and other countries. [®] indicates USA registration. Other brand and product or imes are trademarks of their respective cor



SAS[®] GLOBAL FORUM 2018

April 8 - 11 | Denver, CO **Colorado Convention Center**

